

Welcome

Understanding the ARD Process

Presented by Donna Heim, Special Education Parent Liaison, Crowley ISD

Tuesday, September 1, 2020







PURPOSE

To transform the region into an inclusive community where individuals with intellectual and developmental disabilities (IDD) thrive.

MISSION

To bring stakeholders together to create an environment for the development of an efficient and accessible system of support for people with intellectual and developmental disabilities.



Membership Driven

Premier Partners:









Organizational Partners:





Resource Center of Tarrant County

















and many individual and family memberships. Join us!



Welcome September Members!

Tarrant County

Your Name Belongs Here!
 Membership Form



Presented by

Donna Heim,

Crowley ISD Special Education Parent Liaison

https://www.crowleyisdtx.org/

WHAT IS AN ARD?

- Admission, Review and Dismissal
- ARD Meeting = IEP meeting
- An IEP is an Individualized Education Program
- Meeting where decisions are made about your child's eligibility for special education services and what those services will include

BEFORE THE ARD PROCESS BEGINS

How do we decide when to start the ARD Process?

OR Who needs Special Education?

TWO MAIN WAYS

- 1. The Child Find System
- 2. The Rtl Process

1. CHILD FIND

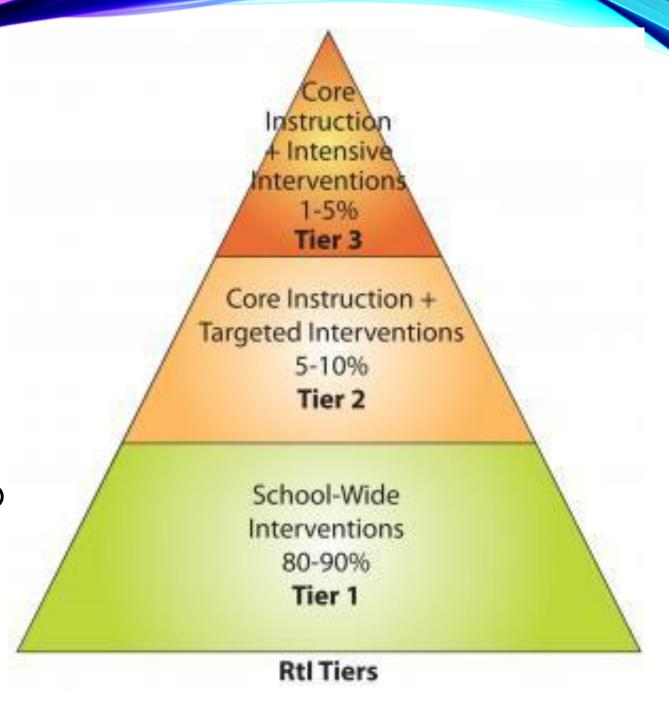
- Requirement schools must identify, locate, and evaluate any child with a disability to determine if they need special education services.
- When a child is identified by Child Find as possibly having a
 disability, parents may be asked for permission to evaluate
 their child to determine if they are *eligible* for special
 education.

2. RESPONSE TO INTERVENTION (RTI)

When a student is not progressing adequately or is encountering failure in the general education classroom, a referral to the RTI process may be initiated.

RESPONSE TO INTERVENTION

- Tiered Interventions provided
- Data collected to assess the student's response to the interventions and drive decision-making



ELIGIBILITIES

- 1. Auditory Impairment
- 2. Visual Impairment
- 3. Deaf/Blind
- 4. Intellectual Disability
- 5. Emotional Disturbance
- 6. Specific Learning Disability
- 7. Other Health Impaired
- 8. Traumatic Brain Injury
- 9. Orthopedically Impaired
- 10. Autism Spectrum Disorders
- 11. Multiple Disabilities
- 12. Speech Impaired
- 13. Non-categorical Early Childhood

THE ARD PROCESS BEGINS

- The ARD Committee makes decisions about your child's eligibility for special education services and what those services will include
- Who is on the ARD committee?
- · YOU!!

ARD COMMITTEE MEMBERS

At Least 5 "Experts" required

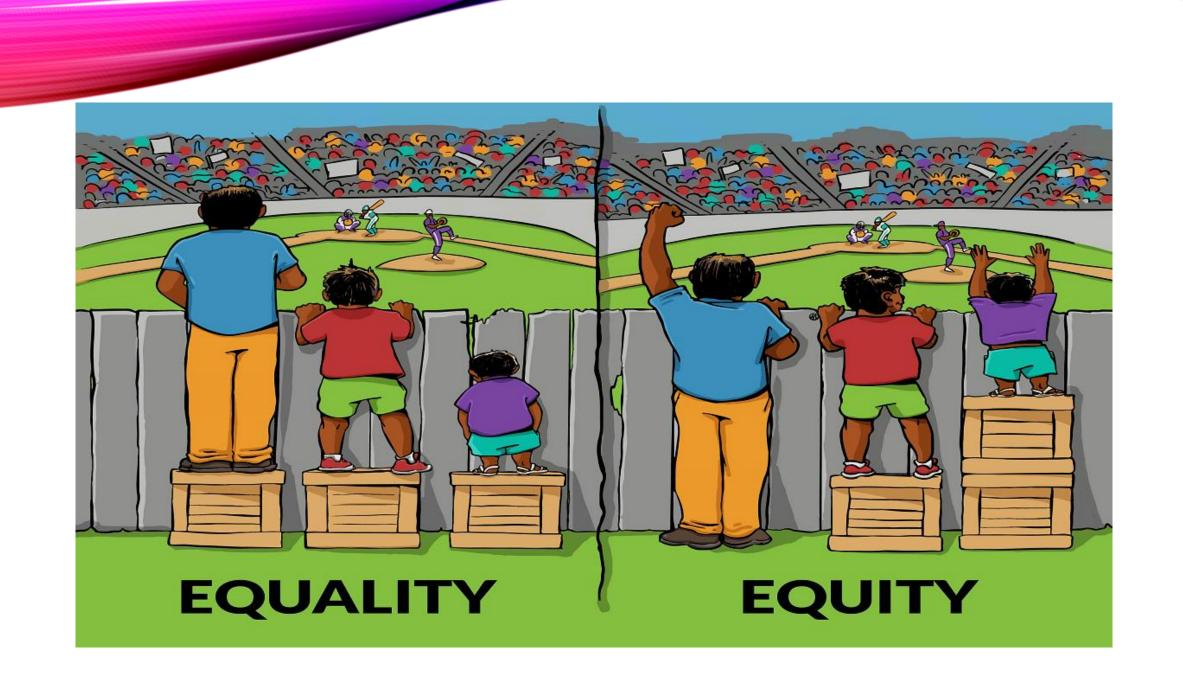
- You, the parent or guardian
- A regular education teacher
- A special education teacher
- A school representative usually an administrator
- A diagnostician *PLUS...*

ADDITIONAL ARD COMMITTEE MEMBERS

- Your child (if appropriate)
- Individuals with knowledge or special expertise regarding your child who are invited by either you or the school
- A representative from career and technical education (CTE)

IDEA & LRE

- IDEA Individuals with Disabilities Education Act
- LRE Least Restrictive Environment



FAPE & THE IEP

FAPE – Free Appropriate Public Education

• IEP – Individualized Education Program



PUTTING THE PIECES IN PLACE

PLACEMENT

TRANSITION, AUTISM SUPPLEMENT, BEHAVIOR INTERVENTION PLAN, DEAF/HH, VI

RELATED SERVICES

SUPPLEMENTARY AIDS & SERVICES

STATE ASSESSMENTS

ANNUAL GOALS

PLAAFP – Present Levels of Academic Achievement & Functional Performance

FIE - Full & Individual Evaluation





WHY CREATE AN IEP BINDER?

- Keep important information organized
- Help you prepare for ARD meetings
- Reduce your stress level

Many ways to create a binder

- Paperless or paper?
- File by categories or chronological?

FIND THE SYSTEM THAT WORKS BEST FOR YOU.

CHRONOLOGICAL WITHOUT DIVIDERS

Make a Master Provider List* - this can be paper or electronic

Provider/Title	Address	Phone/fax	Email	Services/Treatment		
		Medical				
		Educationa				
·	Psycho	logical Eval	uations			
Others						

^{*} from Wright's Law


CHRONOLOGICAL WITHOUT DIVIDERS

- Step 1: **Date All Documents** gather up all the papers that relate to your child. Sort by year, then write the date in the upper right corner of each document (in pencil) Don't stop to read documents this will sidetrack you and you might never finish organizing your binder!
- Step 2: **File All Documents in a large 3-ring binder** file all dated documents in chronological order (evaluations, IEPs, progress reports, student work samples, etc.) Don't sort them by category!
- Step 3: Read through your Binder for the "Big Picture".
- Step 4: **Create a Master Document List –**If you use a word processing program such as EXCEL, you can sort your list by date, author, or type of document.

SAMPLE MASTER DOCUMENT LIST

		r Document List	
Date	Author	Туре	Significance
7/16/01	Cannon	Psychological Evaluation	School evaluation. WISC-III IQ above avg. WJ-R: Reading, writing skills 3 years delayed.
8/23/01	Center Elementary School	IEP	Placed in resource program. Progress will be 80% on teacher made tests and observations.
5/14/02	Collins	Educational Evaluation	School evaluation with WJ-R, TOWL, K-ABC. No gain in reading and writing skills. Percentile ranks dropped.
6/6/02	Center Elementary School	Report Card	B's in Reading and Writing. Promoted to next grade.
9/10/02	Stein	Psychiatric Evaluation	Severely depressed. Anti-depressant meds increased. MD recommends psychiatric hospital
10/14/02	Barton	Educational Evaluation	Private sector evaluation. WRAT & WIAT. Child illiterate; requires 1:1 direct instruction.
11/5/02	Stein	Discharge Summary	Severe depression from school failure, poor academic skills; needs remediation.

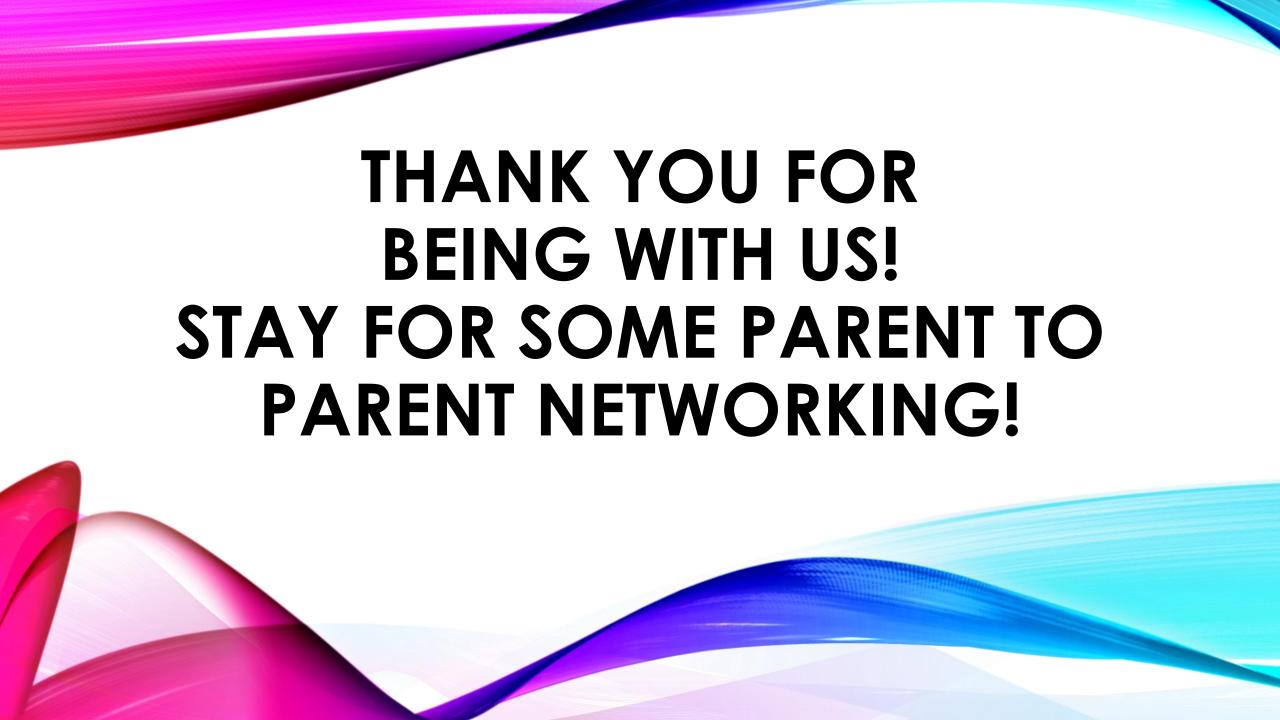
IEP BINDER WITH CATEGORIES



• https://www.youtube.com/watch?v=DNEdNQaqJAM#action=share

ADDITIONAL PARENT RESOURCES

- IDD Council of Tarrant County: https://www.iddcouncil.org/
 - <u>The Power of Getting Organized</u>, by Wrights Law
 - Common Acronyms and Abbreviations, by PATH Project
 - IEP Binder Organizer Pages, by Understood.org
 - ARD Committee Contact Sheet
 - IEP Divider Tabs and Sheets (<u>version 1</u>) (<u>version 2</u>, by Livingston Parish)
- Texas Project First: www.texasprojectfirst.org/
- Special Education Information Center: www.spedtex.org/
- The Legal Framework for Child Centered Special Education: http://framework.esc.18.net/display/Webforms/LandingPage.aspx
- Crowley ISD Special Education Facebook: www.facebook.com/CISDspecialeducation/





Thank you!

Rita Stevenson
Executive Director
Rita@IDDCouncil.org
817.569.4852





www.IDDCouncil.org